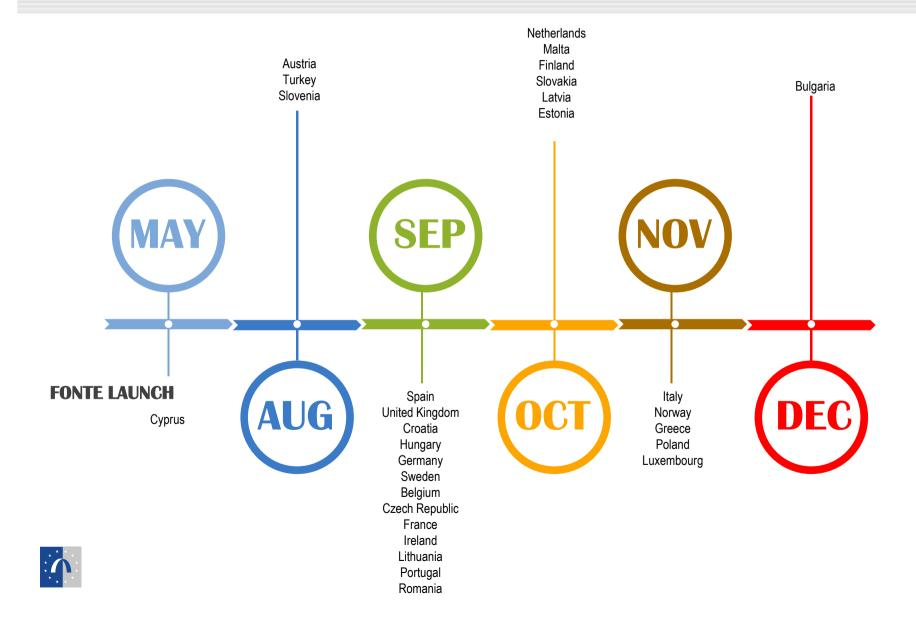


Data quality issues of the 2015th TDI data collection

Bruno Guarita

Lisbon, 9th June 2016 EMCDDA TDI Meeting

2015th TDI submissions

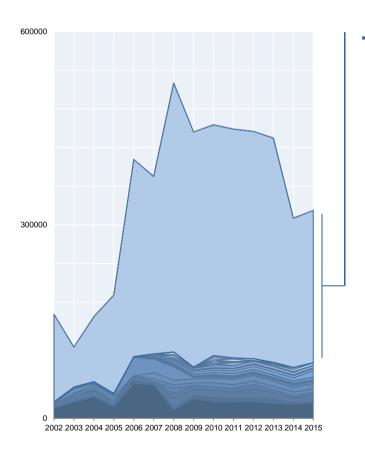


2015th TDI submissions

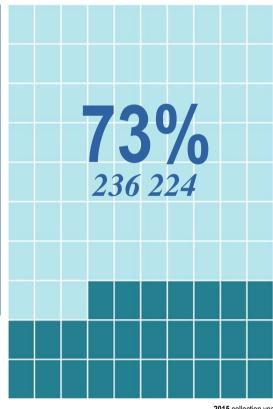
- 17 countries reported before the deadline
- 12 countries reported after the deadline
 - 6 in October
 - 5 in November
 - 1 in December
- 1 country did not report TDI data in 2015



2015th TDI submissions



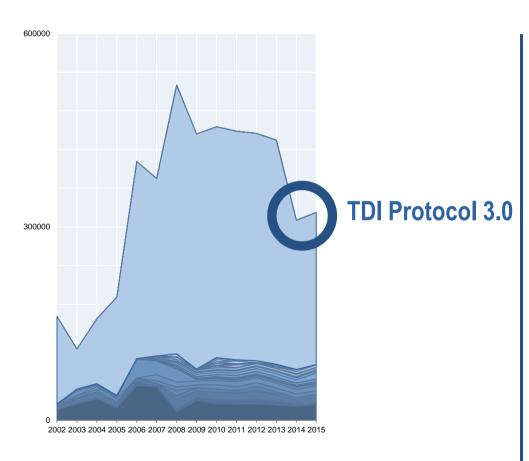
Treatment Demand







2015th TDI submissions

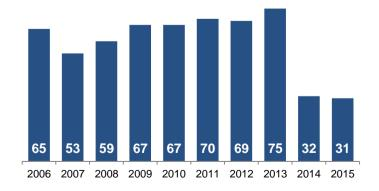


33% less records with TDI 3.0

Average of about 350 000 (2006 – 2012)

231 000 in 2014

236 000 in 2015





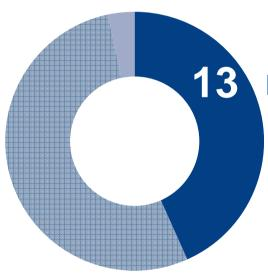
2015th TDI submissions - TDI Fonte template

Coverage	Definitions
Double counting	Treatment status
Treatment centre	Sex
Age at entering treatment	Mean Ages
Source of Referral	Living with whom
Living where	Living with children
Education	Labour status
Route of administration	Frequency of use
Age at first use	Injecting behaviour
Years since first injection	Polydrug use
Secondary drugs	HIV and HCV testing
Needles sharing	OST



2015th TDI submissions - TDI Fonte template

- 24 sections
- 71 tables / matrixes
- 36 methodological questions



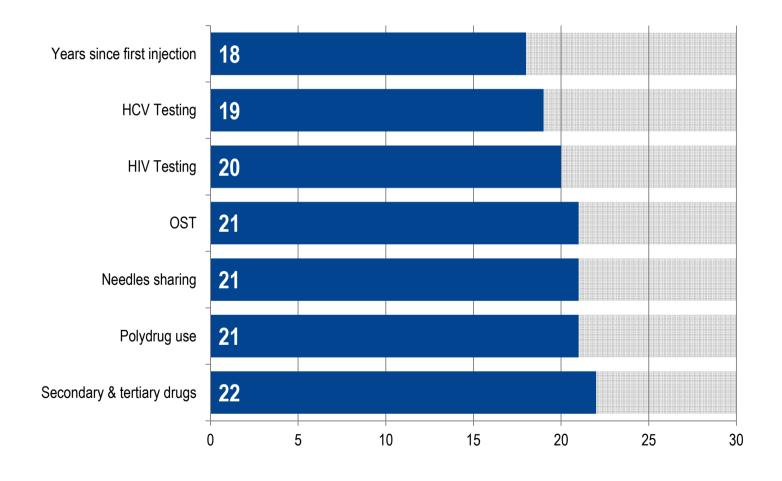
reported data for all the 24 sections

26 countries reported at least 1 variable included in the new TDI 3.0

✓ OST | HIV and HCV testing | Polydrug use | Secondary & tertiary drug | Age at first injection



2015th TDI submissions - TDI Fonte template






2015th TDI submissions - TDI Fonte template

Summary

13 countries (all 24 sections)26 countries (at least 1 new variable)New variables reported by more than 15 countries

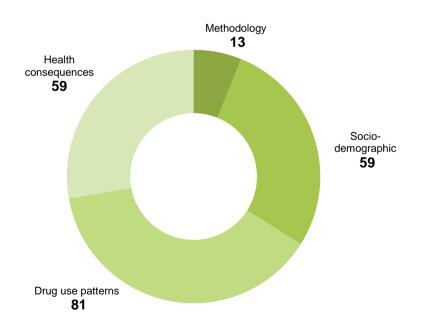
- √ Less 45 reports / year
- ✓ Less 120 thousand data points / year





45 requests All reports required clarification

212 questions





methodology

- methods and definitions
 - double counting
 - case definition
- coverage
 - inconsistencies TDI and ST24
 - grand totals
 - estimated coverage





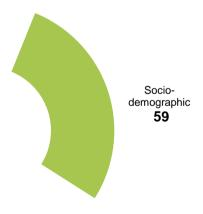


socio-demographic

- grand totals
- primary drugs
- clients included under "other"
- trends

45 ICUESIS
All reports required clarification

212 questions

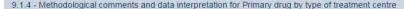




Substances included under "other"

Drugs included under "other" should be identified under section 9 of the TDI template

	Outpatient treatment centres	Inpatient treatment centres	Treatment units in prison	General practitioners	Low threshold agencies	Other¹	Not known / missing	Total	
1. Opioids (Total)	401	660						1061	l Evennele.
1.1 heroin	278	490						768	Example:
1.2 methadone misused	12	44						56	120 Overedone
1.3 buprenorphine misused	2	6						8	128 – Oxycodone
1.4 fentanyl illicit / misused	7	6				10		13	58 – Tramadol
1.5 other opioids (1)	102	114						216	15 – Morphine
2. Cocaine (Total)	62	36				7.		98	
2.1 powder cocaine (HCL)	55	36						91	
2.2 crack cocaine	6	0						6	
2.3 other (1)	1	0						1	
3. Stimulants other than cocaine (Total)	1272	1363						2635	
3.1 amphetamines	857	949						1806	
3.2 methamphetamines	123	90				11		213	1450 1/2-1
3.3 MDMA and derivates	3	8						11	150 – Khat
3.4 synthetic cathinones	187	134						321	58 – NPS
3.5 other stimulants (1)	102	182						284	15 – unspecified



Category "heroin" includes heroin (brown and rarely appearing white). Category "other opioids" include so called "Polish kompot" (heroin gained from the poppy straws), still often used at the drug scene, and other opioids (morphine but also medicines with tramadol hydrochloride, DXM, codeine, oxycodone etc.)
Categories "other stimulants", "other hypnotics and sedatives" and "other substances" include mostly new psychoactive substances and OTC drugs with pseudoephedrine, codeine and DXM. Magic mushrooms was included to category "other hallucinogens" Additionally category "cannabis" consist of fusion of categories marihuana, skunk (genetically modified marihuana) and hashish which are separate categories in Polish TDI.
The alcohol is excluded from analysis.



Clients included under "other"

	1. occasionally employed	2. regularly employed	3. student	4. unemployed / discouraged	5, recieving social benefits / pensioners / house-makers / disable	6. other (please specify)	99. not known / missing	Total
1. Opioids (Total)	0	282	32	3452	688	139	152	4745
2. Cocaine (Total)	0	162	25	451	139	33	18	828
3. Stimulants other than cocaine (Total)	0	19	27	86	11	8	1	152
4. Hypnotics and Sedatives (Total)	0	60	35	698	183	51	38	1065
5. Hallucinogens (Total)	0	0	2	1	0	2	0	5
6. Volatile Inhalants	0	0	4	7	0	2	1	14
7. Cannabis (Total)	0	257	510	1375	177	270	56	2645
9. Other Substances (Total)	0	9	11	33	8	2	6	69
99. Not known / missing	0	0	0	0	0	0	0	0
TOTAL	0	789	646	6103	1206	507	272	9523

18.1.4 - Methodological comments and data interpretation for Primary drug by labour status

18.1.1- 18.1.3 The labour status is categorised based on the person's main economic status in the 30 days prior to entering treatment. Individuals who are "1. Occasionally employed" also fall into the other categories 2-6 and occasionally employed is not their principle economic status.




drug use patterns

- grand totals
- primary drugs
- trends
- injecting behaviour (12 questions)
- secondary drugs (38 questions)

45 FEGUESIS

All reports required clarification

212 questions





Injecting behaviour - no matter if primary or secondary drug



2. Ever injected =

2.1 injected but not in the last 12 months

+

2.2 last 12 months, not last 30 days

+

2.3 currently injecting


Categories are mutually exclusive




drug use patterns

- grand totals
- primary drugs
- trends
- injecting behaviour (12 questions)
- secondary drugs (38 questions)

45 FCCUCS 15
All reports required clarification
212 questions





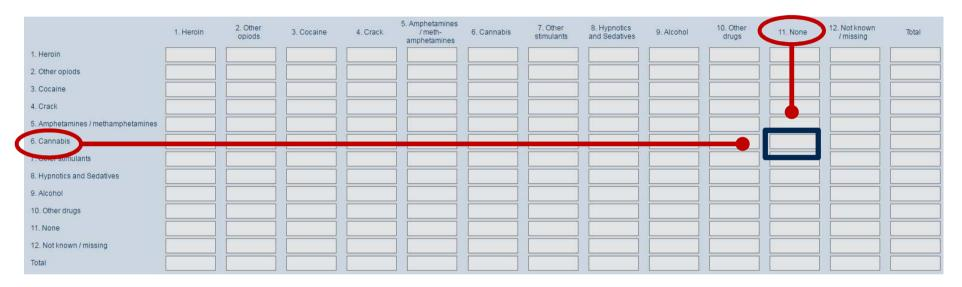


secondary drug should be reported <u>horizontally</u>

tertiary drug should be reported <u>vertically</u>



Opioids

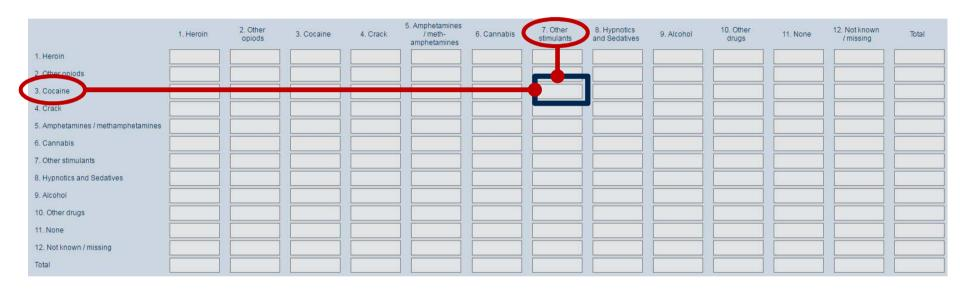


Example:

client entering treatment for heroin – primary drug mentioned also taking cannabis – secondary drug



Cannabis

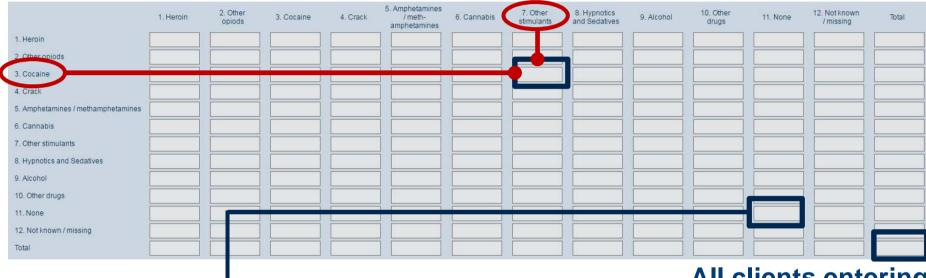


Example:

client entering treatment for cannabis – primary drug mentioned taking cocaine – secondary drug mentioned taking ecstasy – tertiary drug



Cannabis



All clients entering treatment with cannabis as their primary drug, without secondary drug(s)

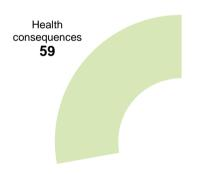
All clients entering treatment with cannabis as their primary drug



health consequences

- HIV / HCV testing
- Needles sharing
- OST (23 questions)







Opioid Substitution Treatment

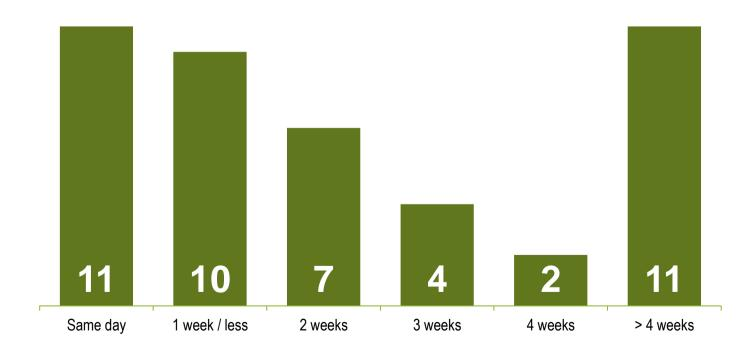
Question Primary drug by years since first OST

Relates only to the clients that **have been in OST before**



Turnaround time

(amount of days between a question and the answer)





Summary

- All reports required clarification
- Questions mostly related to
 - grand totals
 - missing values
 - changes in trends
 - primary drugs (other drugs)

- New variables with more questions
- Questions mostly related to
 - Secondary & tertiary drugs
 - OST

- Turnaround time
- Of the 45 requests for clarification
 - 21 replied within a week
 - 13 replied in 4 or more weeks



Thanks!

bruno.guarita@emcdda.europa.eu

